


Corporate Services Campus Conversations

Semester 2, 2021

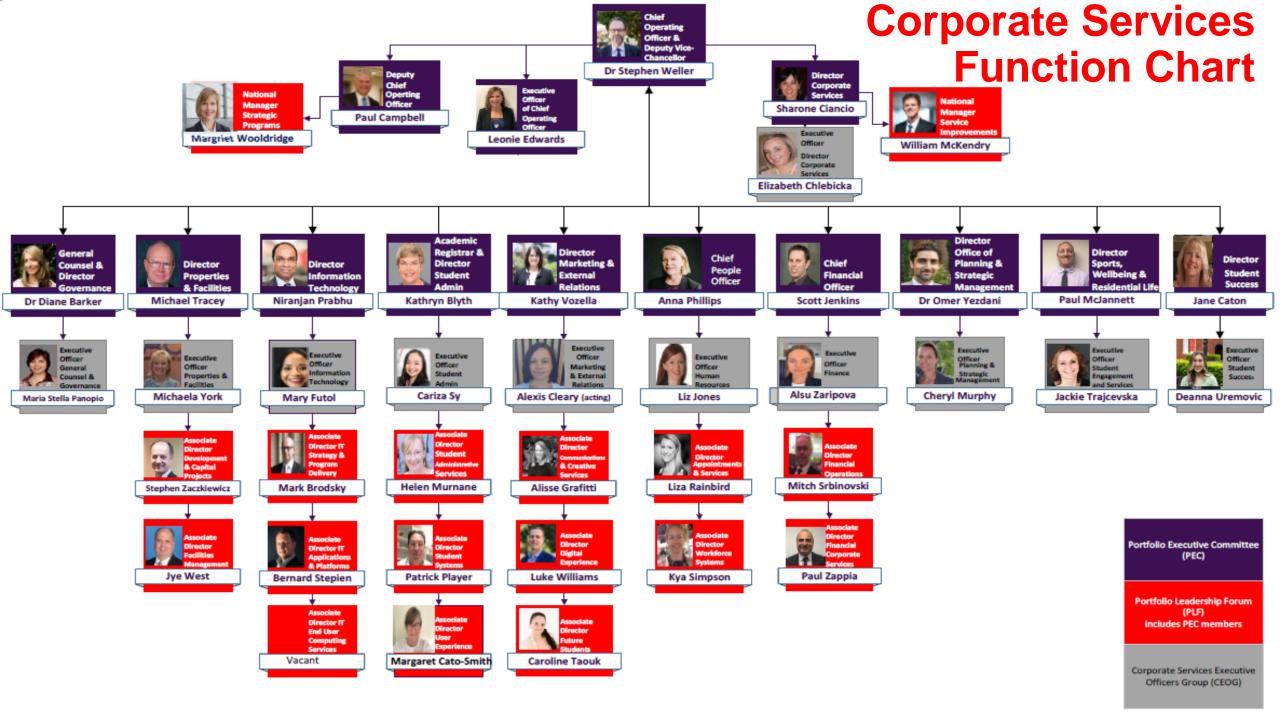
Dr Stephen Weller, Chief Operating Officer Ms Sharone Ciancio, Director Corporate Services



Overview



- 1. Corporate Services Functional Chart
- 2. COVID Update
- 3. 2021 Portfolio Plan Progress
- 4. Capital Developments
- 5. Student Facilities
- 6. Virtual Investments
- 7. Stewardship Strategy
- 8. Q&A



COVID – ACU Update



Recovery



- Vaccination
- Budget

Return



- Classes
- Campuses

Future



- Flexible Work
- Flexible study

Portfolio Plan Progress Q1 & Q2 2021

Strategic Priority		Planned Strategy	Completion %	RAG Status	Accountability / Responsible Officers
2.5	1.	Student Life Strategy Implementation �	50%		SS
2.5	2.	Supporting Students through faculty program collaboration �	50%		SS
2.6	3.	Sport, Health and Wellbeing Strategy 💠	25%		SWRL
2.6	4.	Learning and Living Communities Strategy �	25%		SWRL
6.1	5.	Governance Reviews 💠	40%		GOV
6.1	6.	TEQSA Re-registration 💠	25%		OPSM
6.1	7.	Records & Information Management Project	60%		GOV
6.1	8.	 Workforce Productivity a. Workplace Strategies b. Progress against Higher Education Standards Framework 	a. 25-30% b. 60-70%	•	HR
6.1	9.	Freedom of Speech	50%		OGC
6.2	10.	 Staff Futures Program a. Transition Recruitment to Aurion and Staff Connect for users b. Employment Life Cycle including progress planning and career development c. Replacement Sessional Employment System / Casual Employment System 	a. 75% b. 80% c. 15%	•	HR
6.2	11.	Gender and Diversity Strategy * a. Compliance b. SAGE progress report	a. 100% b. 20%	•	HR
6.3	12.	Enterprise Bargaining a. Strategy b. Negotiations c. Approval d. Implementation	 a. 100% b. 0% c. 0% d. 0% 		HR
6.3	13.	COVID-19 Recovery Management *	50%	•	COO/DCOO

Strategic Priority		Planned Strategy	Completion %	RAG Status	Accountability / Responsible Officers
6.3	14.	New Budget Model 💠	80%		FIN
6.3	15.	Capital Plan 💠	50%		DCOO
6.4	16.	CSAT Strategy 💠	70%		SDI
6.4	17.	Business Process	60%		SDI
6.4	18.	2020-2023 Strategic Plan	100%		OPSM
6.5	19.	EPiC Project * a. Enrol b. Plan c. Track	a. 100%b. 40%c. 0%		SA
6.5	20.	Student Futures Program a.Banner Business Improvementsb.Banner 9 upgradec.Credit Management Project	a. 5% b. 100% c. 85%		SA
6.5	21.	UX research 💠	75%		MER
6.5	22.	Communications via the ACU website, media and social media channels	65%		MER
6.6	23.	Cyber Security Program & Identity Management 💠	15%	•	IT
6.7	24.	Melbourne Major Development 💠	60%		P&F
6.7 & 2.2	25.	Digital Workspace 🛠	15%	•	IT
6.7	26.	Data Strategy Project 💠	29%		OPSM
6.8	27.	a. Renewable Energy * b. Zero Emissions Action Plan *	a. 100% b. 75%	•	P&F
6.8	28.	Modern Slavery Action Plan 💠	100%		FIN

RAG Status of overall Priority is based on the following methodology:1. The % completion for a priority is calculated as the weighted sum of % completion of all activities within the priority.

- RAG status for the priority is applied as follows:
 Overall % completion less than 20% Red

• Overall % completion between 20-50% - Amber

• Overall % completion greater than 50% - Green

denotes VC Priorities

Capital Developments



Future International Centre

for Training Excellence

Mother Teresa Building, Melbourne Campus

> Nursing Labs, Ballarat Campus

Blacktown Campus

> ELICOS, North Sydney Campus





Student Facilities

Multipurpose Court, Canberra Campus Future Gym, Strathfield Campus

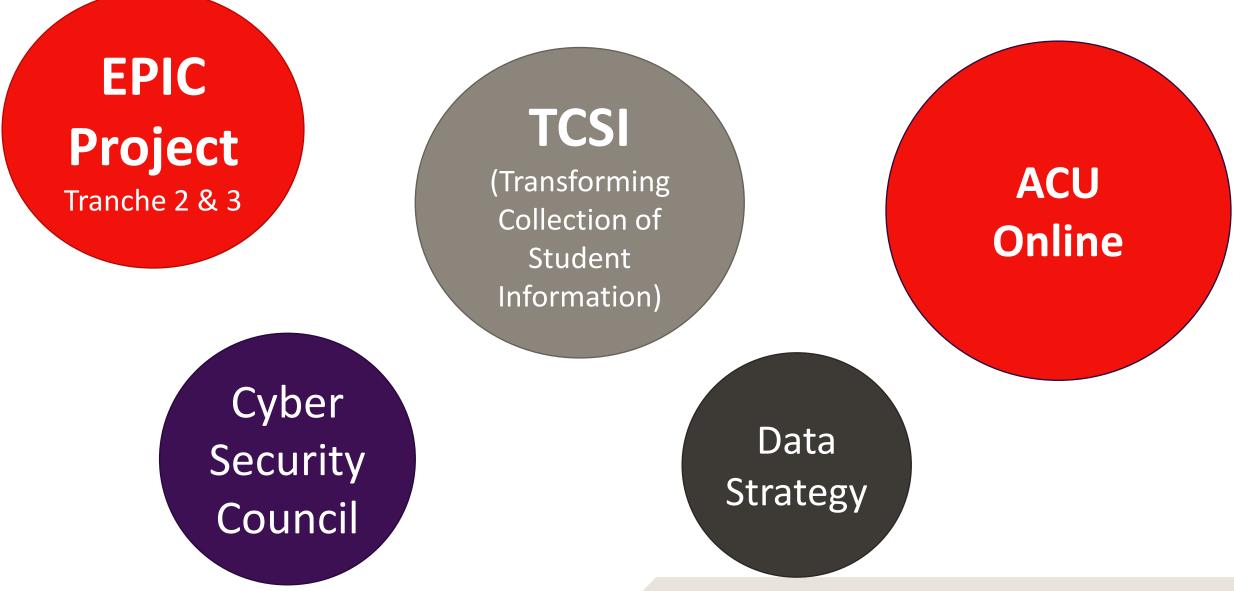
> The Track, Brisbane Campus





Virtual Investments








Stewardship Strategy Development Stages







Q&A

What is your question, comment or suggestion?

Go to <u>www.menti.com</u> and use the code XXXX XXXX